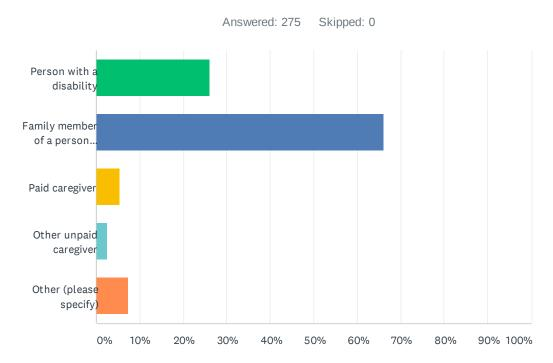
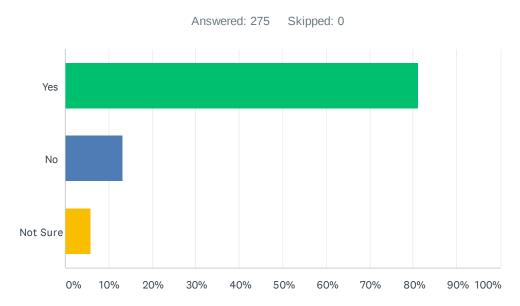
Q1 Please tell us how you identify.



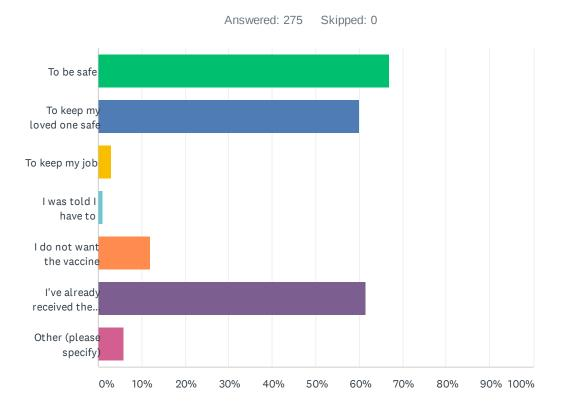
| ANSWER CHOICES | RESPONSES | |
|---|-----------|-----|
| Person with a disability | 26.18% | 72 |
| Family member of a person with a disability who is providing care | 66.18% | 182 |
| Paid caregiver | 5.45% | 15 |
| Other unpaid caregiver | 2.55% | 7 |
| Other (please specify) | 7.27% | 20 |
| Total Respondents: 275 | | |

Q2 Do you want to get the vaccine?



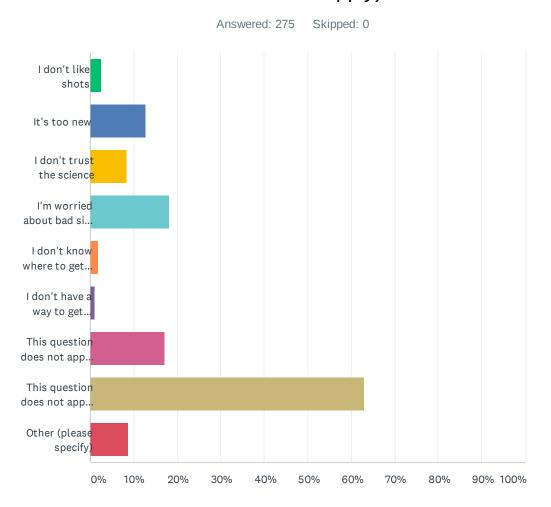
| ANSWER CHOICES | RESPONSES |
|----------------|------------|
| Yes | 81.09% 223 |
| No | 13.09% 36 |
| Not Sure | 5.82% 16 |
| TOTAL | 275 |

Q3 Why do you want to get the COVID-19 vaccine? (select all that apply)



| ANSWER CHOICES | RESPONSES | |
|-----------------------------------|-----------|-----|
| To be safe | 66.91% | 184 |
| To keep my loved one safe | 60.00% | 165 |
| To keep my job | 2.91% | 8 |
| I was told I have to | 1.09% | 3 |
| I do not want the vaccine | 12.00% | 33 |
| I've already received the vaccine | 61.45% | 169 |
| Other (please specify) | 5.82% | 16 |
| Total Respondents: 275 | | |

Q4 What would keep you from getting the COVID-19 vaccine? (please select all that apply)

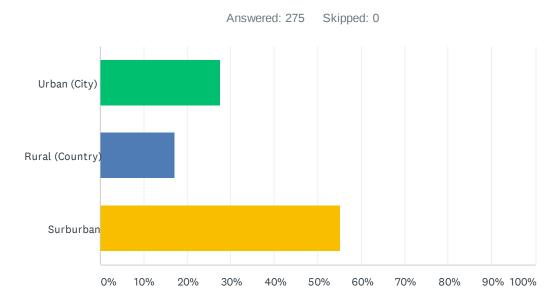


| ANSWER CHOICES | RESPONSE | S |
|--|----------|-----|
| I don't like shots | 2.55% | 7 |
| It's too new | 12.73% | 35 |
| I don't trust the science | 8.36% | 23 |
| I'm worried about bad side effects | 18.18% | 50 |
| I don't know where to get one | 1.82% | 5 |
| I don't have a way to get there | 1.09% | 3 |
| This question does not apply to me because I want the vaccine | 17.09% | 47 |
| This question does not apply to me because I have already gotten the vaccine | 62.91% | 173 |
| Other (please specify) | 8.73% | 24 |
| Total Respondents: 275 | | |

Q5 What is your zip code?

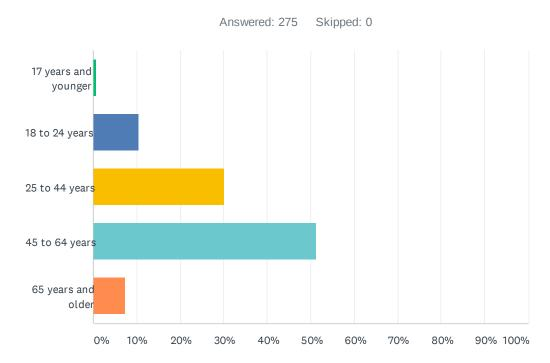
Answered: 275 Skipped: 0

Q6 How would you describe where you live?



| ANSWER CHOICES | RESPONSES | |
|-----------------|-----------|-----|
| Urban (City) | 27.64% | 76 |
| Rural (Country) | 17.09% | 47 |
| Surburban | 55.27% | 152 |
| TOTAL | | 275 |

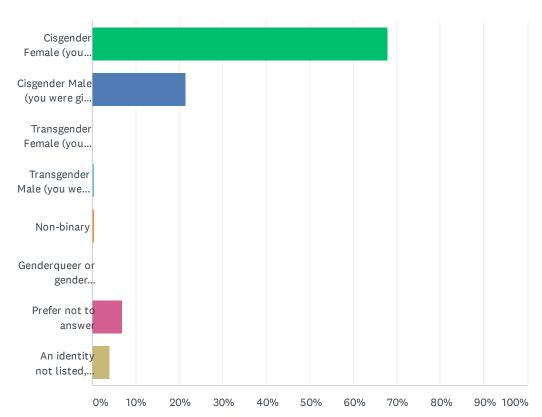
Q7 What is your age group?



| ANSWER CHOICES | RESPONSES | |
|----------------------|------------|---|
| 17 years and younger | 0.73% | - |
| 18 to 24 years | 10.55% 29 |) |
| 25 to 44 years | 30.18% | ; |
| 45 to 64 years | 51.27% 141 | - |
| 65 years and older | 7.27% 20 |) |
| TOTAL | 275 | , |

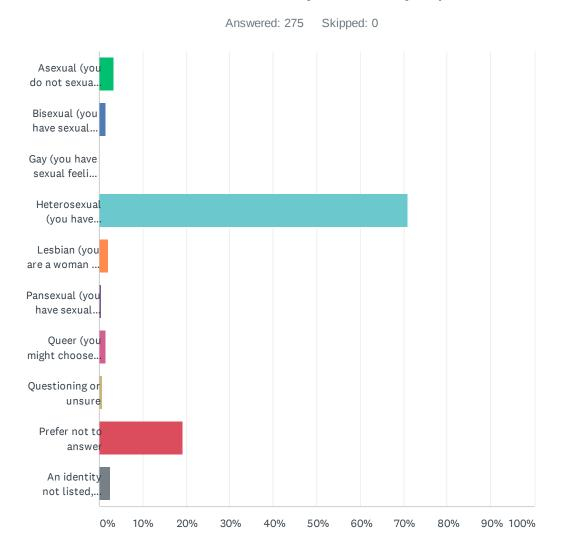
Q8 With which gender do you identify? (Select all that apply)





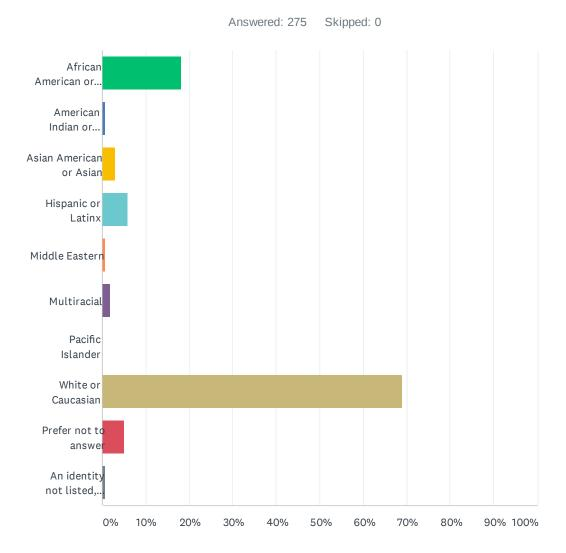
| ANSWER CHOICES | RESPONSE | S |
|--|----------|-----|
| Cisgender Female (you were given label "female" at birth and still consider yourself "female") | 68.00% | 187 |
| Cisgender Male (you were given label "male" at birth and still consider yourself "male") | 21.45% | 59 |
| Transgender Female (you were given label "male" at birth and consider yourself "female") | 0.00% | 0 |
| Transgender Male (you were given label "female" at birth and consider yourself "male") | 0.36% | 1 |
| Non-binary | 0.36% | 1 |
| Genderqueer or gender nonconforming | 0.00% | 0 |
| Prefer not to answer | 6.91% | 19 |
| An identity not listed, self-identify (please specify) | 4.00% | 11 |
| Total Respondents: 275 | | |

Q9 With which sexual orientation do you identify? (Select all that apply)



| ANSWER CHOICES | RESPONS | SES |
|--|---------|-----|
| Asexual (you do not sexual feelings toward others) | 3.27% | 9 |
| Bisexual (you have sexual feelings toward people of your own gender and opposite gender) | 1.45% | 4 |
| Gay (you have sexual feelings toward people of the same gender) | 0.00% | 0 |
| Heterosexual (you have sexual feelings toward people of your opposite gender) | 70.91% | 195 |
| Lesbian (you are a woman who has sexual feelings toward other women) | 2.18% | 6 |
| Pansexual (you have sexual feelings towards people regardless of their sex or gender labels) | 0.36% | 1 |
| Queer (you might choose this option if you are not heterosexual but do not identify with other labels) | 1.45% | 4 |
| Questioning or unsure | 0.73% | 2 |
| Prefer not to answer | 19.27% | 53 |
| An identity not listed, self-identify (please specify) | 2.55% | 7 |
| Total Respondents: 275 | | |

Q10 With which race/ethnicity do you identify? (Select all that apply)



| ANSWER CHOICES | RESPONSES | |
|--|-----------|-----|
| African American or Black | 18.18% | 50 |
| American Indian or Alaska Native | 0.73% | 2 |
| Asian American or Asian | 2.91% | 8 |
| Hispanic or Latinx | 5.82% | 16 |
| Middle Eastern | 0.73% | 2 |
| Multiracial | 1.82% | 5 |
| Pacific Islander | 0.00% | 0 |
| White or Caucasian | 69.09% | 190 |
| Prefer not to answer | 5.09% | 14 |
| An identity not listed, self-identify (please specify) | 0.73% | 2 |
| Total Respondents: 275 | | |